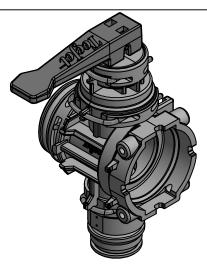
SPECIFICATIONS:

- MAXIMUM PRESSURE RATING: 290 PSI (20 BAR)
- FLOW RATE: 10 GPM @ 5 PSI (37.9 L/MIN @ 0.34 BAR)
 PRESSURE DROP
- FLOW RATE: 14 GPM @ 10 PSI (53.0 L/MIN @ 0.68 BAR)
 PRESSURE DROP
- WETTED MATERIALS: POLYPROPYLENE, NYLON, STAINLESS STEEL, FKM
- HEIGHT: 6.1" (155 MM); LENGTH: 4.6 (117MM); WIDTH:
 2.9" (73 MM); HANDLE LENGTH: 3.6" (91 MM)



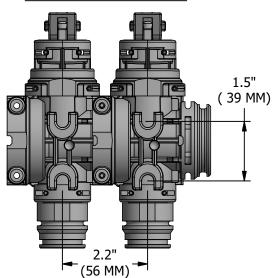
FEATURES INCLUDE:

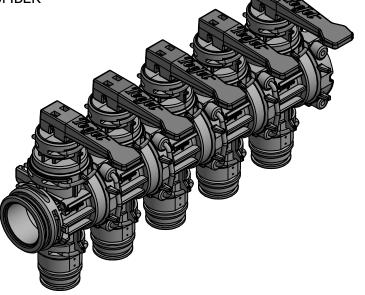
- MODULAR CLIPPED BODY ALLOWS FOR TOOL FREE ASSEMBLY OF VARIOUS ACCESSORIES AND MANIFOLD COMPONENTS
- ERGONOMIC HANDLE DESIGN; SHOWN IN CLOSED POSITION
- QUICK RELEASE HANDLE ALLOWS FOR FIELD INSPECTION
- OUTLET CONNECTIONS AVAILABLE IN STRAIGHT DIRECT HOSE BARBS (REFER TO PL191017) AND QUICK CONNECT STRAIGHT OR 90° HOSE BARBS (REFER TO PL45529)
- INLET CONNECTIONS AVAILABLE IN 90° HOSE BARBS AND THREADED OPTIONS (REFÉR TO PL191016)
- STAINLESS STEEL STEM PROVIDES EXCELLENT DURABILITY AND CHEMICAL RESISTANCE
- MOUNTING FEATURE REQUIRES M8 BOLT
- UPGRADEABLE TO ELECTRIC VERSION BY REPLACING HANDLE ASSEMBLY WITH MOTOR ASSEMBLY

ORDERING INFORMATION PART NUMBER: C530AM-2-*

REFER TO DS191000 TO COMPLETE PART NUMBER

MOUNTING FEATURE





DESCRIPTION:

C530AM
2-WAY CLIPPED DIRECTOVALVE®
MANUAL SHUT-OFF
PLUNGER VALVE

Teejet TECHNOLOGIES

REFERENCE:

1 Parts List No.

DSC530AM-2

SHEET: 1 OF 1 DWG SIZE: A